ERO1-13WWSCW1





Description

ERO, LED downlight, 13W, 350mA, 200-240V, 3000K, dia 145mm, incl. Philips LED driver, switchable between 3000K/4000K/5700K, in closed ceilings IP54, white

General data

Adjustability: Not adjustable

Colour housing: White

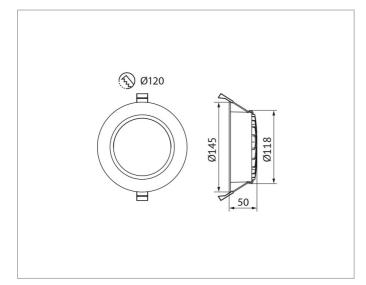
Degree of protection

(IP): IP54 Lamp holder: None Material housing: Aluminium

Protection class:

Suitable for built-in

Yes mounting:



Photometric data

Extreme wide beam >80° Beam angle:

Colour of light: White

Colour rendering index

80-89

3000K - 5700K **Colour temperature:**

Colour temperature

adjustable: **Positions Light outlet:** Direct **Light sharing:** Symmetric **Luminaire efficacy:** 135lm/W

Luminous flux: 1703lm - 1756lm

Max. system power: 13W

Rated luminous flux

according to IEC

62722-2-1: 1756lm

Suitable for number of

lamps: 1

Unified Glare Ratio

30.95 (UGR):



cd/1000 lm

---- C90-C270

Misprints and errors excepted. Drawings and pictures are sketches. Dimensions and technical data are approximate. Length specifications without unit in millimeters. The Object photos shown are examples of applications independent of the actual effect. We reserve the right to make changes to

the range, technology and design (without prior notice). Color deviations are due to printing

60°

Electrical data

Exchangeable control

gear: Yes



technology, possible



60°



C0-C180

E-Mail: info@als.de | Web: www.als.de

Downlight/spot/floodlight

ERO1-13WWSCW1





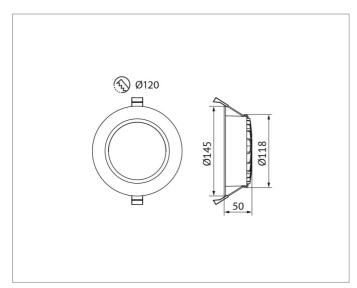
No dim function: Yes

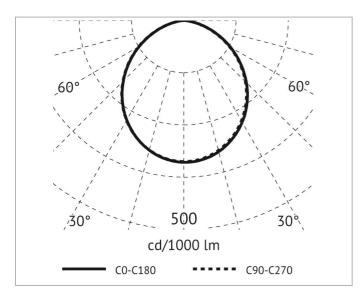
Nominal voltage: 220V - 240V

ACVoltage type: With control gear: Yes

Product dimensions

Built-in diameter: 120mm **Built-in height/depth:** 50mm Height/depth: 50mm **Outer diameter:** 145mm











E-Mail: info@als.de | Web: www.als.de