

























■ Features

- · Constant Voltage PWM style output
- Emergency lighting application is available according to IEC61347-2-13
- · Built-in active PFC function and class II design
- Class 2 power unit(except PWM-90-12)
- No load power consumption <0.5W
- Fully encapsulated with IP67 level
- Function: 3 in 1 dimming (dim-to-off); DALI/DALI-2
- Minimum dimming level 0.2% for DALI type
- Typical lifetime>50000 hours and 5 years warranty

Applications

- LED strip lighting
- · Indoor LED lighting
- LED decorative lighting
- · LED architecture lighting
- Industrial lighting

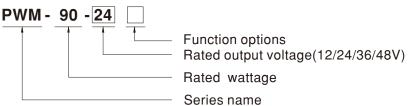
GTIN CODE

MW Search: https://www.meanwell.com/serviceGTIN.aspx

Description

PWM-90 series is a 90W LED AC/DC LED driver featuring the constant voltage mode with PWM style output, which is able to maintain the brightness homogeneity when driving all kinds of LED strips.PWM-90 operates from $90\sim305$ VAC and offers models with different rated voltage ranging between 12V and 48V. Thanks to the high efficiency up to 90.5%, with the fanless design, the entire series is able to operate for -40 °C ~ +85 °C case temperature under free air convection. The entire series is rated with IP67 ingress protection level and is suitable to work for dry, damp or wet locations. PWM-90 is equipped with dimming function that varies the duty cycle of the output, providing great flexibility for LED strips applications.

■ Model Encoding

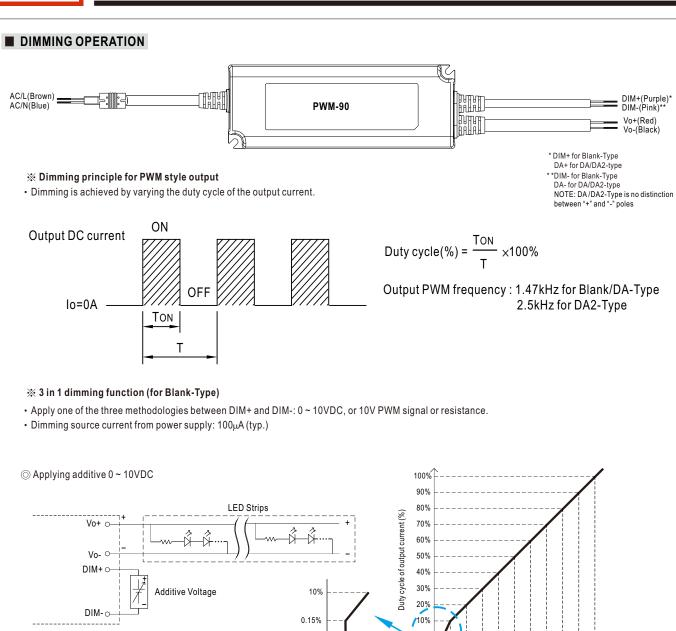


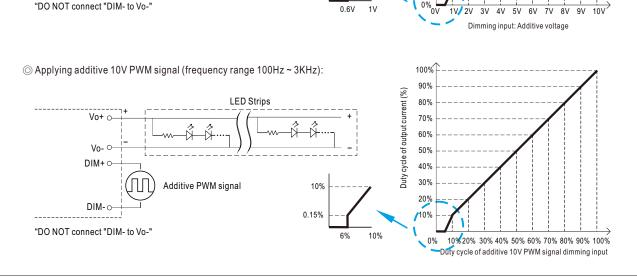
Type	IP Level	Function	Note
Blank	IP67	3 in 1 dimming function (0~10Vdc, 10V PWM signal and resistance)	In Stock
DA	IP67	DALI control technology(for 12V/24V with DA type only)	In Stock
DA2	IP67	DALI-2 control technology(for 12V/24V/48V with DA2 type only)	In Stock

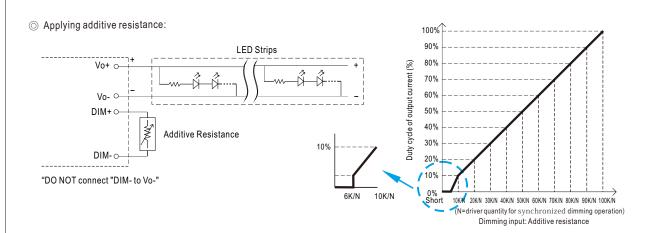
SPECIFICATION

MODEL		PWM-90-12 □	PWM-90-24□	PWM-90-36 □	PWM-90-48 □		
	DC VOLTAGE	12V	24V	36V	48V		
OUTPUT	RATED CURRENT	7.5A	3.75A	2.5A	1.88A		
	RATED POWER	90W	90W	90W	90.24W		
	DIMMING RANGE	0~100%					
	PWM FREQUENCY (Typ.)	1.47kHz for Blank/DA-Type, 2.5kHz for DA2-Type					
	SETUP, RISE TIME Note.2	500ms, 80ms/ 115VAC or 230VAC					
	HOLD UP TIME (Typ.)	16ms/115VAC or 230VAC					
INPUT .	VOLTAGE RANGE Note.3	90 ~ 305VAC 127 ~ 431VDC (Please refer to "STATIC CHARACTERISTIC" section)					
	FREQUENCY RANGE	47 ~ 63Hz					
	POWER FACTOR (Typ.)	PF>0.98/115VAC, PF>0.96/230VAC, PF>0.92/277VAC @ full load (Please refer to "POWER FACTOR (PF) CHARACTERISTIC" section)					
	TOTAL HARMONIC DISTORTION	THD< 20%(@load≧60%/115VAC, 230VAC; @load≧75%/277VAC) (Please refer to "TOTAL HARMONIC DISTORTION" section)					
	EFFICIENCY (Typ.)	88%	90.5%	90.5%	90.5%		
	AC CURRENT (Typ.)	0.95A / 115VAC 0.5A / 2	30VAC 0.4A / 277VA	VC .			
	INRUSH CURRENT (Typ.)	COLD START 60A(twidth=550 µs measured at 50% lpeak) at 230VAC; Per NEMA 410					
	MAX. NO. of PSUs on 16A CIRCUIT BREAKER	3 units (circuit breaker of type B) / 6 units (circuit breaker of type C) at 230VAC					
	LEAKAGE CURRENT	<0.25mA / 277VAC					
	NO LOAD POWER CONSUMPTION	v <0.5W					
	OVERI OAR	108 ~ 130% rated output power					
	OVERLOAD	Hiccup mode, recovers automatically after fault condition is removed					
PROTECTION	SHORT CIRCUIT Shut down o/p voltage, re-power on to recover(except for DA2-type) Hiccup mode, recovers automatically after fault condition is removed (only for DA2-type)						
		15 ~ 17V	28 ~ 34V	41 ~ 46V	54 ~ 60V		
	OVER VOLTAGE	Shut down o/p voltage, re-po	ower on to recover				
	OVER TEMPERATURE	Shut down o/p voltage, re-power on to recover					
	WORKING TEMP.	Tcase=-40 ~ +85°C (Please refer to "OUTPUT LOAD vs TEMPERATURE" section)					
	MAX. CASE TEMP.	Tcase=+85°C					
	WORKING HUMIDITY	20 ~ 95% RH non-condensing]				
	STORAGE TEMP., HUMIDITY						
	TEMP. COEFFICIENT	±0.03%/°C (0~50°C)					
	VIBRATION	10 ~ 500Hz, 5G 12min./1cycle	e, period for 72min. each	along X, Y, Z axes			
SAFETY & EMC	SAFETY STANDARDS Note.5	UL8750(except for DA-Type), CSA C22.2 No. 250.13-12; ENEC BS EN/EN61347-1, BS EN/EN61347-2-13 independent, BS EN/EN62384, IP67 RIS IS 15885 for 12, 24, 48 Blank Type only), EAC TP TC 004, GB 19510, 1, GB 19510, 14 approved:					
	DALI STANDARDS	IEC62386-101, 102, 207,251 for DA/DA2-Type only, Device type 6(DT6)					
	WITHSTAND VOLTAGE	I/P-O/P:3.75KVAC; I/P-DA:1.5KVAC; O/P-DA:1.5KVAC					
	ISOLATION RESISTANCE	I/P-O/P:100M Ohms / 500VDC / 25°C / 70% RH					
	EMC EMISSION Note.6	Compliance to BS EN/EN55015, BS EN/EN61000-3-2 Class C (@load ≥ 60%); BS EN/EN61000-3-3,GB17743 and GB17625.1,EAC TP TC 020					
	EMC IMMUNITY	Compliance to BS EN/EN61000-4-2,3,4,5,6,8,11; BS EN/EN61547, light industry level (surge immunity Line-Line 2KV), EAC TP TC 020					
	MTBF	2394.5K hrs min. Telcordia	SR-332 (Bellcore) ;	224.2K hrs min. MIL-HDB	K-217F (25°ℂ)		
	DIMENSION	171*63*37.5mm (L*W*H)					
	PACKING	0.77Kg; 18pcs/14.9Kg/0.97C	UFT				
NOTE	 De-rating may be needed Length of set up time is m The driver is considered a 	icially mentioned are measured at 230VAC input, rated current and 25°C of ambient temperature. Industrial dunder low input voltages. Please refer to "STATIC CHARACTERISTIC" sections for details. In measured at first cold start. Turning ON/OFF the driver may lead to increase of the set up time. In as a component that will be operated in combination with final equipment. Since EMC performance will be affected into the final equipment manufacturers must re-qualify EMC Directive on the complete installation again.					

- 5. This series meets the typical life expectancy of >50,000 hours of operation when Tcase, particularly ©point (or TMP, per DLC), is about 75°C or less.
- 6. Please refer to the warranty statement on MEAN WELL's website at http://www.meanwell.com
- 7. The ambient temperature derating of $3.5\,^{\circ}$ C/1000m with fanless models and of $5\,^{\circ}$ C/1000m with fan models for operating altitude higher than 2000m(6500ft).
- 8. For any application note and IP water proof function installation caution, please refer our user manual before using. https://www.meanwell.com/Upload/PDF/LED_EN.pdf
- 9. Based on IEC 62386-101/102 DALI power on timing and interruption regulations, the set up time needs to test with a DALI controller which can support for DALI power on function, otherwise the set up time will be higher than 0.5 second for DA type.
- ** Product Liability Disclaimer : For detailed information, please refer to https://www.meanwell.com/serviceDisclaimer.aspx





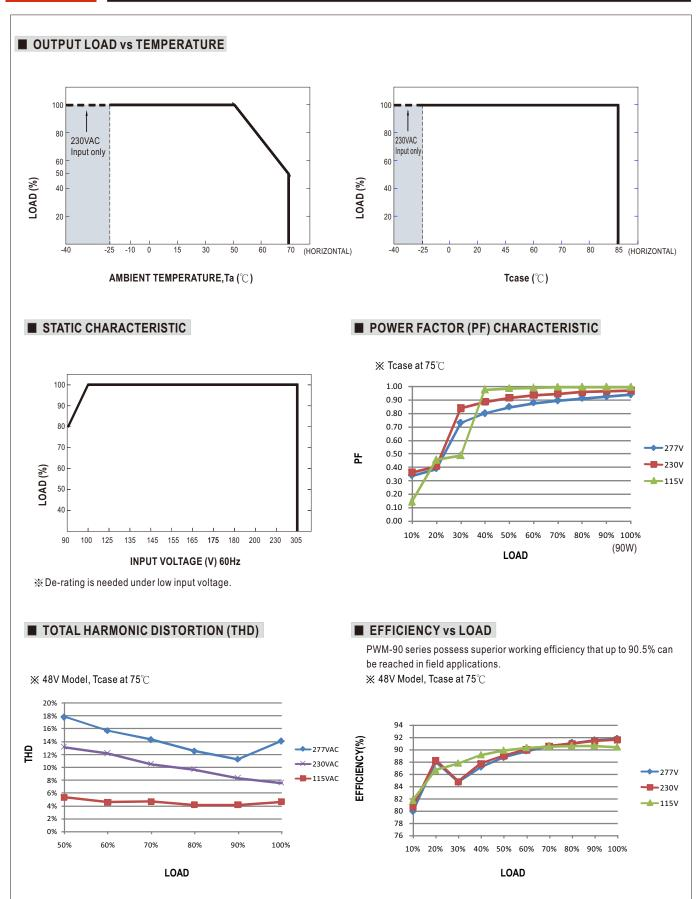


Note: 1. Min. duty cycle of output current is about 0.15%, and the dimming input is about 6K Ω or 0.6VDC, or 10V PWM signal with 6% duty cycle. 2. The duty cycle of output current could drop down to 0% when dimming input is less than 6K Ω or less than 0.6VDC, or 10V PWM signal with duty cycle less than 6%.

DALI Interface (primary side; for DA/DA2-Type)

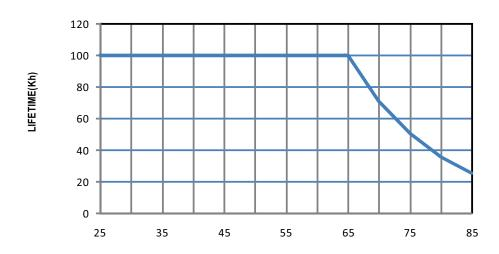
- Apply DALI signal between DA+ and DA-.
- DALI protocol comprises 16 groups and 64 addresses.
- First step is fixed at 0.2% of output



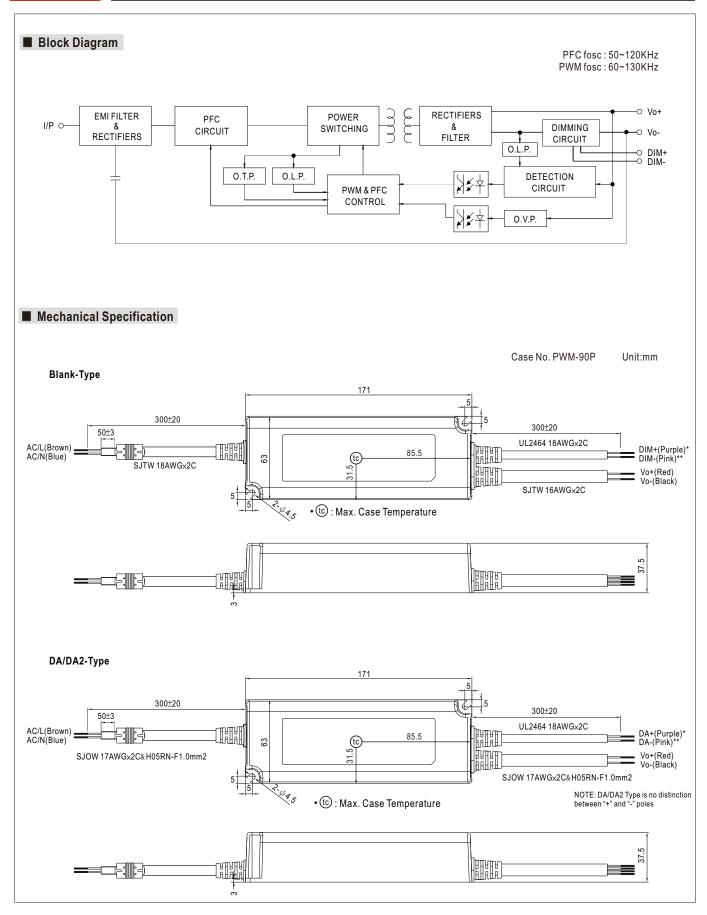


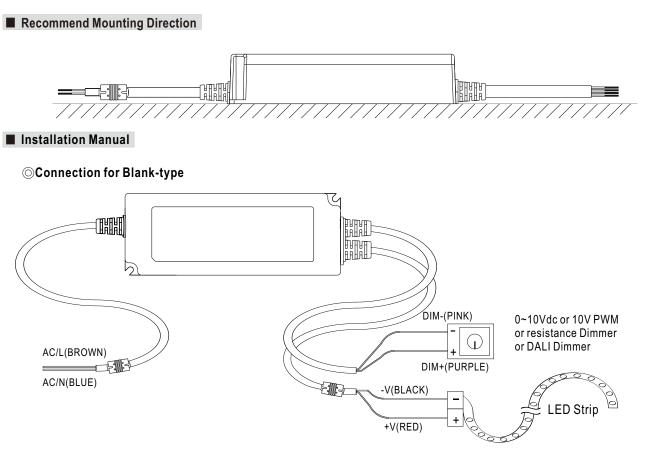


■ LIFE TIME



Tcase ($^{\circ}\!\mathbb{C}$)





Cautions

- Before commencing any installation or maintenance work, please disconnect the power supply from the utility. Ensure that it cannot be re-connected inadvertently!
- Keep proper ventilation around the unit and do not stack any object on it. Also a 10-15 cm clearance must be kept when the adjacent device is a heat source.
- Mounting orientations other than standard orientation or operate under high ambient temperature may increase the internal component temperature and will require a de-rating in output current.
- Current rating of an approved primary /secondary cable should be greater than or equal to that of the unit. Please refer to its specification.
- For LED drivers with waterproof connectors, verify that the linkage between the unit and the lighting fixture is tight so that water cannot intrude into the system.
- For dimmable LED drivers, make sure that your dimming controller is capable of driving these units. PWM series require 0.15mA each unit.
- Tc max. is identified on the product label. Please make sure that temperature of Tc point will not exceed limit.
- DO NOT connect "DIM- to Vo-".
- Suitable for indoor use or outdoor use without direct sunlight exposure. Please avoid immerse in the water over 30 minutes
- The power supply is considered as a component that will be operated in combination with final equipment. Since EMC performance will be affected by the complete installation, the final equipment manufacturers must re-qualify EMC Directive on the complete installation again.